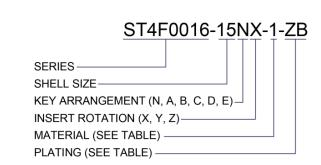
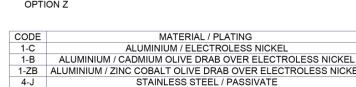
| PROPRIETARY INFORMATION | |
|--|-----------------------|
| THIS DOCUMENT CONTAINS PROPRIETARY INFORM OF STRAN TECHNOLOGIES AND IS DELIVERED EXPRESSED CONDITIONS THAT IT IS NOT TO BE CLOSED OR REPRODUCED IN WHOLE OR PART. O FOR MANUFACTURING FOR ANYONE OTHER THAN TECHNOLOGIES WITHOUT ITS WRITTEN CONSENT THAT NO RIGHT IS GRANTED TO DISCLOSE OR S ANY INFORMATION CONTAINED IN SAID DOCU | DIS DR NS FA |
| THIRD ANGLE PROJECTION | |
| | |

NOTES GENERALLY TO THE REQUIREMENTS OF MIL-DTL-38999 MATES WITH AMPHENOL USBFTV MATES WITH AMPHENOL USBFTV <u>FINISH</u> SEE TABLE <u>MATERIALS</u> USB A INSERT CONTACTS 30µ Au/Ni SHIELDING - NICKEL PLATED BRASS BODY - PA, UL94V-0 PCB - FR4, UL94V-0

SEAL - SILICONE ELASTOMER INSULATOR - PPS GL40 UL94 POTTING - QSIL 550 UL94V-0 <u>PERFORMANCE</u> CURRENT RATING 1 AMP MAX PER CONTACT VOLTAGE RATING 30V AC TEMPERATURE -40°C TO +105°C

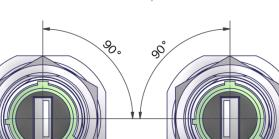


| CODE | MATERIAL / PLATING |
|--------|---|
| 1-C | ALUMINIUM / ELECTROLESS NICKEL |
| 1-B | ALUMINIUM / CADMIUM OLIVE DRAB OVER ELECTROLESS NICKEL |
| 1-ZB | ALUMINIUM / ZINC COBALT OLIVE DRAB OVER ELECTROLESS NICKEL |
| 4-J | STAINLESS STEEL / PASSIVATE |
| 2-Z | NICKEL ALUMINIUM BRONZE / SHOT BLAST |
| IST NO | T EXHAUSTIVE, FOR COMPREHENSIVE LIST AND SPECS, SEE WEBSITE |







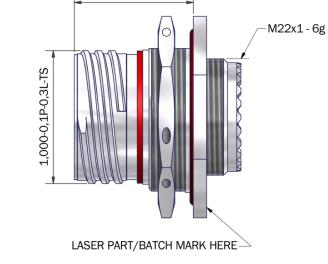




OPTION Y

33,00 A/F

Ø41,30



22,50

| PART. NO. 900-0605 SH 1 REV. NO. REVISIONS BY DATE APVD. 01 PRELIMINARY RELEASE MGD 09/18/13 |
|--|
| REV. SCN NO. REVISIONS BY DATE APVD. |
| |
| |
| |
| TOLERANCES 0 DRAWIN BY M. DECARLO DATE 09/18/13 39 GREAT HILL RD 39 GREAT HILL RD |
| .00 CHECKED BY DATE SSLIDIE NAUGATUCK, CT 06770 (203) 729-2572 |
| .000 TECHNOLOGIES (200) 727-2072 |
| ANGLES TITLE |
| UNLESS OTHERWISE SPECIFIED ALL DIMENSIONS ARE IN MILLIMETERS. ALL DIMENSIONS APPLY AFTER PLATING CONN. ASS'Y, |
| PROPRIETARY INFORMATION USB A FEEDTHROUGH, JAMNUT RECHOLOGIES AND IS DELIVERED ON THE EXPRESSED CONDITIONS THAT IT IS NOT TO BE DIS- CLOSED OR REPRODUCED IN WHOLE OR PART, OR USED FOR MANUFACTURING FOR ANYONE OTHER THAN STRAN TECHNOLOGIES WITHOUT ITS WRITTEN CONSENT AND THAT NO RIGHT IS GRANIED TO DISCLOSE OR SO USE ANY INFORMATION CONTAINED IN SAID DOCUMENT. THIRD ANGLE PROJECTION DWG. SIZE PART NO. |
| ⊕ |
| CAGE CODE: 1HVU5 SCALE 1:1 SHEET 1 OF 1 |
| CUSTOMER USE DRAWING |